



### 3D articulated arms

Innovative high-quality products





Method of operation	04
Measurement	06
<ul> <li>Strato Line</li> <li>Strato µ-Line</li> <li>Classic Line</li> <li>Base Line</li> </ul>	07 09 10
<ul><li>Strato set with carrying case</li><li>Individual measurement components</li></ul>	14 15
Optics, photography and video	18
<ul> <li>Photography set with carrying case</li> <li>Individual components for optics, photography and video</li> </ul>	19
Universal applications	22
<ul><li>Holding systems</li><li>Individual components for universal applications</li></ul>	23 24

# Method of operation

#### Precisely positioned and fixed in no time.

The Fisso articulated arms can be positioned easily and precisely in the desired position. All three joints are fixed with the central tightening knob. The quick lock and the stepless tensioning system assure high ease of use and allow efficient working.

#### Innovative top-quality products

The Fisso brand stands for user-friendly, individualized holding systems that meet all customer requirements. Fisso, the well-proven original, ensures high reliability, functional design and is Swiss made. Fisso systems are made of high-quality steel and light alloy. Their solid quality guarantees a long-lasting and maintenance-free service life.

#### Stability

The strongly dimensioned components and precise fitting in the ball joint assure high stability.



#### Precise microfine adjustment:

- · zero-play fine adjustment made of high-quality steel
- precise positioning of the gauging instruments
- high accuracy
- combined holder for dial gauges and electronic length probes



Measurement

The 3D articulated gauging arms from Fisso with a central tightening system stand out due to their high quality and reliability. They are available in several designs: The Strato Line, made of a high-quality red anodized light alloy, is supplied in four sizes. The new  $\mu$ -Line design allows high-precision measurements. The Classic Line, made of steel with chrome arm sections, is available in six sizes and is quite versatile thanks to a radius of movement ranging from 130 to 630 mm. The simpler Base Line articulated gauging arms are supplied in three sizes.



#### **Strato Line**

### 3D articulated gauging arm

The Strato Line is the modern series with red anodized arm sections made of high-quality light alloy. The articulated arms are available in four sizes and can be combined with different bases. All models are equipped with a zero-play microfine adjustment (F) with a combined holder for dial gauges, electronic length probes with shaft and dial test indicators.

#### Strato XS-13

The smallest Strato model is suitable for use with dial test indicators on machine tools, in measurement systems and when only limited space is available. Pre-tensioning cannot be set.



XS13.20 with pot magnet (TMS) (permanent)



XS13.41 with dial gauge holder (f) without fine adjustment, with clamping pivot (C) for positioning and alignment on machines



XS13.50 with switch magnet (S2)

Model	Overall height mm	Radius of movement mm	Fine adjustment <sup>1,2</sup> mm	Base size mm	Holding strength approx. N	Order no.
XS-13 F + TMS	210	130	Ø 8	Ø 30 x 25	150	XS13.20
XS-13 F	185	130	Ø 8	-	-	XS13.30
XS-13 f + C	201	130	Ø 8	Ø 10 x 40	-	XS13.41
XS-13 F + S2	220	130	Ø 8	34 x 30 x 35	300	XS13.50

<sup>&</sup>lt;sup>1</sup> Microfine adjustment with dovetail and mounting hole

<sup>&</sup>lt;sup>2</sup>US standard: microfine adjustment with 3/8" hole diameter results in order number nnnn.n5, e.g.: XS13.25

#### Strato S-20

The mid-range Strato model for measurement probes and dial gauges can be used in any type of mechanical system. Pre-tensioning cannot be set.



S-20.10 with switch magnet (M)



S-20.20 with pot magnet (TM) (permanent)



S-20.30 with anyform magnet (AM) (permanent)



**S-20.60** with anyform magnet (AMO), which can be switched on and off with a turning handle

Model	Overall height mm	Radius of movement mm	Fine adjustment 1,2 mm	Base size mm	Holding strength approx. N	Order no.
S-20 F + M	310	200	Ø 8	60 x 50 x 55	800	S-20.10
S-20 F + TM	335	200	Ø 8	Ø 40 x 30	300	S-20.20
S-20 F + AM	310	200	Ø 8	77 x 48 x 55	600	S-20.30
S-20 F	255	200	Ø 8		-	S-20.50
S-20 F + AMO	310	200	Ø 8	91 x 52 x 55	600	S-20.60

All models without dial gauge/dial test indicator

#### Strato M-28

The large Strato model additionally features steplessly adjustable pre-tensioning to protect the instrument.



M-28.10 with switch magnet (M)



M-28.20 with vacuum base (V)



M-28.40 with sliding granite base (G)

Model	Overall height mm	Radius of movement mm	Fine adjustment 1,2 mm	Base size mm	Holding strength approx. N	Order no.
M-28 F + M	390	280	Ø 8	60 x 50 x 55	800	M-28.10
M-28 F + V	365	280	Ø 8	Ø 88 x 27	-	M-28.20
M-28 F	335	280	Ø 8	-	-	M-28.30
M-28 F + G	385	280	Ø 8	150 x 120 x 50 x 50	-	M-28.40
M-28 F + SM <sup>3</sup>	390	280	Ø 8	75 x 50 x 55	1000	M-28.50

All models without dial gauge/dial test indicator

<sup>&</sup>lt;sup>1</sup> Microfine adjustment with dovetail and mounting hole

<sup>&</sup>lt;sup>2</sup>US standard: microfine adjustment with 3/8" diameter hole results in order number nnnn.n5 (e.g.: S-20.15)

<sup>&</sup>lt;sup>1</sup> Microfine adjustment with dovetail and mounting hole

<sup>&</sup>lt;sup>2</sup>US standard: microfine adjustment with 3/8" diameter hole results in order number nnnn.n5 (e.g.: S-28.15)

<sup>&</sup>lt;sup>3</sup> with switch magnet (SM)

#### Strato µ-Line

## 3D articulated gauging arm for extremely high precision

The Strato  $\mu$ -Line is an expansion of the Strato Line into areas requiring extremely high precision. The articulated arm stands out due to its well-dimensioned components, very high stability and accuracy. The precision fine adjustment (P) with excellent ease of setting and high repetitive accuracy makes the unit exceptionally well suited for measurements in the  $\mu$  region.

#### Strato µ-Line L-33





L-33.10 with switch magnet (SM)

L-33.20 with sliding granite base (G)

Model	Overall height mm	Radius of movement mm	Fine adjustment 1,2 mm	Base size mm	Holding strength approx. N	Order no.
L-33 P + SM	444	330	Ø 8	75 x 50 x 55	1000	L-33.10
L-33 P + G	439	330	Ø 8	150 x 120 x 50 x 50	-	L-33.20
L-33 P	389	330	Ø 8	-	-	L-33.30

<sup>&</sup>lt;sup>1</sup> Precision fine adjustment with dovetail and mounting hole

<sup>&</sup>lt;sup>2</sup> US standard: precision fine adjustment with 3/8" hole diameter results in order number nnnn.n5, e.g.: L-33.15

#### **Classic Line**

### 3D articulated gauging arm

The Classic Line contains well-proven products with chrome-plated arm sections. The articulated arms are available in six different sizes and can be combined with different bases. All models are equipped with a zero-play microfine adjustment (F) with a combined holder for dial gauges, electronic length probes and dial test indicators.

#### Classic 1100-13

The smallest Classic model is suitable for use with dial test indicators on machine tools, in measurement systems and when only limited space is available. Pre-tensioning cannot be set.



1113.10 probes with switch magnet (S2)

Model	Overall height mm	Radius of movement mm	Fine adjustment 1,2 mm	Base size mm	Holding strength approx. N	Order no.
1100-13 F + S2	220	130	Ø 8	34 x 30 x 35	300	1113.10
1100-13 F	185	130	Ø 8	-	-	1113.20

<sup>&</sup>lt;sup>1</sup> Microfine adjustment with dovetail and mounting hole

<sup>&</sup>lt;sup>2</sup>US standard: microfine adjustment with 3/8" hole diameter results in order number nnnn.n5, e.g.: 1113.15

#### Classic 2200-20

The small Classic model for measurement probes and dial gauges can be used in any type of mechanical system. Pre-tensioning cannot be set.



2220.10 with switch magnet (M)



2220.50 with pot magnet (TM) (permanent) and column (50 mm)

Model	Overall height mm	Radius of movement mm	Fine adjustment 1,2 mm	Base size mm	Holding strength approx. N	Order no.
2200-20 F + M	310	200	Ø 8	60 x 50 x 55	800	2220.10
2200-20 F	255	200	Ø 8		-	2220.30
2200-20 F + AM <sup>3</sup>	310	200	Ø8	77 x 48 x 55	600	2220.40
2200-20 F + S + TM	335	200	Ø 8	Ø 40 x 30	300	2220.50
2200-20 F+AMO 4	310	200	Ø 8	91 x 52 x 55	600	2220.60

All models without dial gauge/dial test indicator

#### Classic 3300-28 and 3300-40

The standard Classic model for measurement probes and dial gauges can be used in any type of mechanical system. Pre-tensioning cannot be set.



3328.10 with switch magnet (M)



3340.10 with switch magnet (SM)

Model	Overall height mm	Radius of movement mm	Fine adjustment 1,2 mm	Base size mm	Holding strength approx. N	Order no.
3300-28 F + M	390	280	Ø 8	60 x 50 x 55	800	3328.10
3300-28 F	335	280	Ø 8	-	-	3328.30
3300-28 F + SM	390	280	Ø 8	75 x 50 x 55	1000	3328.40
3300-40 F + SM	510	400	Ø 8	75 x 50 x 55	1000	3340.10
3300-40 F	455	400	Ø 8		-	3340.30

<sup>&</sup>lt;sup>1</sup> Microfine adjustment with dovetail and mounting hole

<sup>&</sup>lt;sup>2</sup>US standard: microfine adjustment with 3/8" hole diameter results in order number nnnn.n5, e.g.: 2220.15

<sup>&</sup>lt;sup>3</sup> with anyform magnet, permanent (AM)

<sup>&</sup>lt;sup>4</sup> with anyform magnet, which can be switched on and off with a turning handle (AMO)

<sup>&</sup>lt;sup>1</sup> Microfine adjustment with dovetail and mounting hole

<sup>&</sup>lt;sup>2</sup>US standard: microfine adjustment with 3/8" hole diameter results in order number nnnn.n5, e.g.: 3328.15

#### Classic 4400-45

The large Classic model is well suited for large workpieces and machines. The steplessly adjustable pretensioning protects the instruments.



4445.10 with switch magnet (SM)

Model	Overall height mm	Radius of movement mm	Fine adjustment 1,2 mm	Base size mm	Holding strength approx. N	Order no.
4400-45 F + SM	568	450	Ø 8	75 x 50 x 55	1000	4445.10
4400-45 F	513	450	Ø 8	-	-	4445.20
4400-45 F + MM <sup>3</sup>	585	450	Ø 8	120 x 60 x 55	1500	4445.30

All models without dial gauge/dial test indicator

#### Classic 6400-63

The Maxi Classic model with steplessly adjustable pre-tensioning to protect the instrument is very well suited for workpieces and machines with very large dimensions.







**6463.49** with double switch magnet (DMM) and 450 mm column

Model	Overall height mm	Radius of movement mm	Fine adjustment 1,2 mm	Base size mm	Holding strength approx. N	Order no.
6400-63 F + MM	740	630	Ø 8	120 x 60 x 55	1500	6463.10
6400-63 F	685	630	Ø 8	-	-	6463.20
6400-63 F + S + DMM	1210	630	Ø 8	2 x 120 x 60 x 55	2 x 1500	6463.49

<sup>&</sup>lt;sup>1</sup> Microfine adjustment with dovetail and mounting hole

<sup>&</sup>lt;sup>2</sup>US standard: microfine adjustment with 3/8" diameter hole results in order number nnnn.n5 (e.g.: 4445.15)

<sup>&</sup>lt;sup>3</sup> with switch magnet (MM)

<sup>&</sup>lt;sup>1</sup> Microfine adjustment with dovetail and mounting hole

<sup>&</sup>lt;sup>2</sup>US standard: microfine adjustment with 3/8" diameter hole results in order number nnnn.n5 (e.g.: 6463.15)

#### **Base Line**

### Gauging arm

The Base Line models are simple, practical solutions with a high degree of stability. They feature strong clamping with robust aluminum clamping jaws, an additional joint for fine adjustment as well as precise microfine adjustment (F) with a combination holder for dial gauges and probes with dovetails.

#### Base Line LXS25, LS30, LM35



LS30.10 with switch magnet (M)

Model	Overall height mm	Horizontal arm Ø x L mm	Vertical arm Ø x L mm	Base size mm	Fine adjust- ment <sup>1</sup> mm	Holding strength approx. N	Order no.
LXS25 F + S2	277	8 x 75	10 x 106	34 x 30 x 35	Ø 8	300	LXS25.10
LS30 F + M	367	10 x 106	12 x 156	60 x 50 x 55	Ø 8	800	LS30.10
LM35 F + M	453	12 x 164	14 x 184	60 x 50 x 55	Ø 8	800	LM35.10

<sup>&</sup>lt;sup>1</sup> Microfine adjustment with dovetail and mounting hole

### Strato set with carrying case

#### Strato XS-13

The Strato set with carrying case is suited for a wide range of measurements and for on-site use.





XS13.50-S1 with microfine adjustment and dial test indicator, including carrying case with foam inserts

XS13.50-S1-SEC with microfine adjustment without dial test indicator, including carrying case with foam inserts

Model	Radius of movement mm	Base size mm	Holding strength approx. N	Fine adjustment <sup>1</sup> mm	Dial test indicator	Order no.
XS13 F + S2 with measuring instrument and carrying case	130	34 x 30 x 35	300	Ø 8	Glass bezel Ø approx. 30 mm Resolution 0.01 mm	XS13.50-S1
XS13 F + S2 with carrying case	130	34 x 30 x 35	300	Ø 8	-	XS13.50-S1-SEC

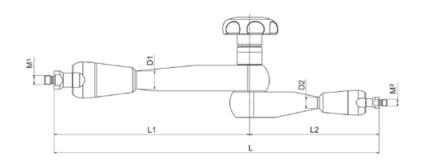
<sup>&</sup>lt;sup>1</sup> Microfine adjustment with dovetail and mounting hole

### **Individual components**

#### Measurement

Individual 3D articulated gauging arms can be assembled from single Fisso components to meet specific customer requirements. The dimensions of the unit's base are matched to the size of the articulated arm.

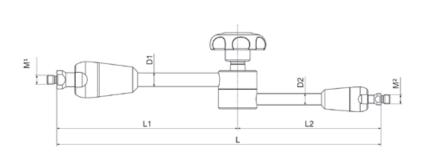
#### **Articulated arm attachments**





Strato Line gauging arms 4.000-4.800

Model	Colour	L mm	L1 mm	M¹	L2 mm	$M^2$	Order no.
Strato XS-13	red	130	70	M6	60	M6	4.000
Strato S-20	red	200	120	M8	80	M6	4.100
Strato M-28	red	280	170	M8	110	M6	4.200
Strato L-33	red	330	201	M8	129	M8	4.800





Classic Line gauging arms 1.110-1.640

Model	Colour	L mm	L1 mm	M¹	L2 mm	M <sup>2</sup>	Order no.
1100-13	chrome	130	71	M6	59	M6	1.110
2200-20	chrome	197	112	M8	85	M6	1.220
3300-28	chrome	288	161	M8	127	M6	1.330
3300-40	chrome	407	220	M8	187	M8	1.360
4400-45	chrome	453	260	M8	193	M8	1.440
6400-63	chrome	635	373	M10 x 1.25	262	M8	1.640

#### Instrument holders

Depending on the model, Fisso articulated arms are equipped with zero-play microfine adjustments (F), dial gauge holders (f) or precision fine adjustments (P) with a combination holder for dial gauges, length probes and probes.



Microfine adjustment (F)





Microfine adjustment (F) to Base Line



Dial gauge holder (f)



Precision fine adjustment (P)

					(F)					
Model	(F)	(F)	(F)	(F)	Base Line	(f)	(f)	(f)	(P)	(P)
Mounting hole	8 mm	8 mm	3/8"	3/8"	8 mm	8 mm	3/8"	8 mm	8 mm	3/8"
Dovetail	yes	yes	yes	yes	yes	yes	yes	yes	yes	yes
Connection thread	M6	M8	M6	M8	M6	M6	M6	M8	M8	M8
Order no.	5.320	5.321	5.322	5.323	5.327	5.330	5.331	5.332	5.350	5.352

### **Adapter**



Reduction sleeve for all fine adjustments and dial gauge holders



Threaded adapter between magnet (MM/DMM) and articulated arm

Model	Reduction sleeve
Inside diameter	6 mm
Outside diameter	8 mm
Order no.	5.850

Model	Threaded adapter
Dimensions	Ø 32 x 20 mm
Inside thread	M8
Inside thread	M10 x 1.25
Order no.	5.950

## **Base components**









Model	Switch magnet S2	Switch magnet S3	Switch magnet M	Switch magnet SM
Switchable	yes	yes	yes	yes
Dimensions mm	34 x 30 x 35	40 x 40 x 40	60 x 50 x 55	75 x 50 x 55
Holding strength approx. N	300	600	800	1000
Thread	M6	M6	M8	M8
Order no.	5.060	5.065	5.079	5.081









Model	Switch magnet MM	Switch magnet DMM	Pot magnet TM	Pot magnet TMS	
Switchable	yes	yes	-	-	
Dimensions mm	120 x 60 x 55	120 x 130 x 55	Ø 40 x 30	Ø 30 x 25	
Holding strength approx. N	1500	2x1500	300	150	
Thread	M10 x 1.25	M10 x 1.25	M8	M6	
Order no.	5.082	5.089	5.083	5.086	









Model	Anyform magnet AM Anyform magnet AMO Vacuum base V		Sliding granite base G	
Switchable	-	yes	yes	-
Dimensions mm	77 x 48 x 55	91 x 52 x 55	Ø 88 x 27	150 x 120 x 50 x 50
Holding strength approx. N	600	600	-	-
Thread	M8	M8	M8	M8
Order no.	5.084	5.088	5.090	5.091

# Optics, photography and video

Custom-made holding systems for specific requirements can be assembled from individual Fisso components.

Depending on the application area, light sources, objects, monitors or cameras can be precisely positioned and held securely in place.



### Photography set with carrying case

Fisso holding systems for photography applications. Thanks to photo adaptors, the entire range of Fisso articulated arms is compatible with products from other suppliers.





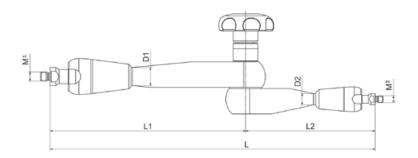
Model	Dimensions	Type of thread	Thread	Item no.	Order no.
Strato S-20 articulated arm	Radius of movement 200 mm	Outside thread	2 x M6	4.120	Complete set S-20.00
Steel base	Ø 100 mm	Inside thread	3 x M6	5.041	
Clamping base	80 x 20 x 40 mm	Inside thread	2 x M6	5.202	
Quick clamp with plastic jaws		Inside thread	M6	5.310	
Extension	200 mm	Outside/inside threads	M6 / M6	5.440	
Adapter	31 x 15.7 mm	Inside thread	M6 / 3/8" Ww	93.766	
Conversion bushing		Outside/inside threads	3/8" Ww / 1/4" Ww	93.587	
Open-end wrench	Size 7			92.800	

## **Individual components**

### Optics, photography and video

#### **Articulated arm attachments**

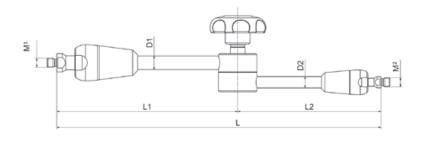
Individual Fisso holding systems can be assembled from single components, for example to hold objects, light sources, monitors or cameras.





Strato Line articulated arms 4.030-4.160

Model	Colour	L mm	L1 mm	D1 mm	$M^1$	L2 mm	D2 mm	$M^2$	Order no.
XS-13	black	130	70	9	M6	60	8	M6	4.030
S-20 sz	black	200	100	9	M6	100	9	M6	4.120
S-26 sz	black	260	145	10	M8	115	10	M6	4.160
L-34	black	340	170	16	M8	170	16	M8	4.300





Classic Line articulated arms 1.320, 3.307, 3.308

Model	Colour	L mm	L1 mm	D1 mm	M¹	L2 mm	D2 mm	M <sup>2</sup>	Order no.
3200-38	black	374	187	10	M8	187	10	M6	1.320
4900-30 <sup>1</sup>	black	302	151	16	3/8"	151	16	3/8"	3.305
4900-30 <sup>1</sup>	black	304	152	16	M10	152	16	M10	3.307
4900-40 <sup>1</sup>	black	400	200	16	M10	200	16	M10	3.306
4900-551	black	550	275	16	M10	275	16	M10	3.308

<sup>&</sup>lt;sup>1</sup> with steplessly adjustable pre-tensioning

### **Adapters**







Model	Adapter	Adapter	Adapter	Adapter	Adapter	Adapter	Adapter	Adapter	Adapter	Extension
Dimension mm	L 31	L 31	L 31	L 17	Ø 8 x 200					
Outside thread	-	-	-	M6	M8	1/4"	1/4"	3/8"	3/8"	M6
Inside thread	M6 / 3/8"1	M8 / 3/8"1	M10 / 3/8" <sup>1</sup>	M8	M6	M6	M8	M6	M8	M6
Order no.	93.766	93.767	93.768	5.910	5.911	5.930	5.931	5.932	5.933	5.440

<sup>&</sup>lt;sup>1</sup> Conversion bushing outside 3/8" Ww, inside 1/4" Ww, order no. 93.587

### Head and base components









Model	KT1 ALU quick clamp	KT2 ALU quick clamp	Quick clamp with plastic jaws	Quick clamp with plastic jaws	Light guide holder with clamping screw	Light guide holder with clamping screw	Light guide holder with clamping ring
Dimensions mm	25	50	50	21	Ø 9 - 12	Ø 11 - 16	Ø 10
Thread	M6	M6	M6	M6	M6	M6	M6
Order no.	5.145	5.155	5.301	5.310	5.450	5.451	5.452







Model	Steel base	Steel base	Steel base	Steel base	Clamping base	Clamping base
Dimensions mm	Ø 150	Ø 150	Ø 100	Ø 100	80 x 20 x 40	80 x 30 x 40
Thread	M6	M8	M8	3 x M6	2 x M6	2 x M8
Order no.	5.031	5.032	5.040	5.041	5.202	5.204

# Universal applications

The comprehensive catalogue of components allows the assembly of a customized Fisso holding system which will meet any customer requirements.

All available components are listed in the overview. We will be glad to help you find the Fisso system that best meets your needs.



#### **Holding systems**

#### Printed circuit board holder

The printed circuit board holder in the Strato Line is especially well suited for applications in assembly, repairs, in the laboratory or in a testing environment.



Model	Overall height	Radius of movement	Steel base	plastic jaws	Order no.
M-28	433 mm	280 mm	Ø 150 mm	50 mm	M-28.100

### Stabilizing holder

The stabilizing holder serves as a 'third hand' and is especially well suited for assembly and repair applications.



6362.80

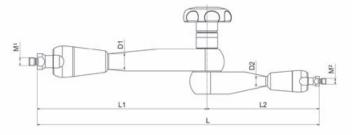
Model	Overall length	Radius of movement	Top quick clamp	Bottom quick clamp	Order no.
4300-40, KT 2 + 3	-	450 mm	KT2 ST	KT3 ST	4340.80
6300-62, KT 3 + 4	-	620 mm	KT3 ST	KT4 ST	6362.80

### **Individual components**

### Universal applications

#### **Articulated arm attachments**

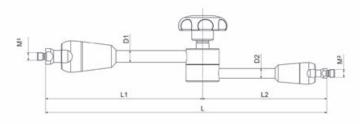
Standard models for machine construction, measurement, optics, photography, etc.





Strato Line articulated arms 4.000-4.800

Model	Colour	L mm	L1 mm	D1 mm	M¹	L2 mm	D2 mm	$M^2$	Order no.
XS-13	red	130	70	9	M6	60	8	M6	4.000
XS-13	black	130	70	9	M6	60	8	M6	4.030
S-20	red	200	120	10	M8	80	9	M6	4.100
S-20 sz	black	200	100	9	M6	100	9	M6	4.120
S-26 sz	black	260	145	10	M8	115	10	M6	4.160
M-28	red	280	170	16	M8	110	10	M6	4.200
L-34	black	340	170	16	M8	170	16	M8	4.300
L-33	red	330	201	21	M8	129	17	M8	4.800





Classic Line articulated arms 1.110-1.640

Model	Colour	L mm	L1 mm	D1 mm	$M^1$	L2 mm	D2 mm	$M^2$	Order no.
1100-13	chrome	130	71	9	M6	59	8	M6	1.110
2200-20	chrome	197	112	10	M8	85	9	M6	1.220
3200-38	black	374	187	10	M8	187	10	M6	1.320
3300-28	chrome	288	161	12	M8	127	10	M6	1.330
3300-28	chrome	280	160	12	M8	120	10	M8	1.335
3300-40	chrome	407	220	12	M8	187	10	M8	1.360
4300-40	chrome	392	196	12	M8	196	12	M8	1.430
4400-45	chrome	453	260	16	M8	193	12	M8	1.440
4900-30	black	302	151	16	3/8"	151	16	3/8"	3.305
4900-30	black	304	152	16	M10	152	16	M10	3.307
4900-40	black	400	200	16	M10	200	16	M10	3.306
4900-55	black	550	275	16	M10	275	16	M10	3.308
6300-62	chrome	622	358	24	M12	264	20	M12	1.630
6400-63	chrome	635	373	24	M10x1.25	262	16	M8	1.640

### **Head components**

## Fine adjustments/dial gauge holders









Microfine adjustment (F)

Microfine adjustment (F) to Base Line

Dial gauge holder (f)

Precision fine adjustment (P)

					(F)					
Model	(F)	(F)	(F)	(F)	Base Line	(f)	(f)	(f)	(P)	(P)
Mounting hole	8 mm	8 mm	3/8"	3/8"	8 mm	8 mm	3/8"	8 mm	8 mm	3/8"
Dovetail	yes	yes	yes	yes	yes	yes	yes	yes	yes	yes
Connection thread	M6	M8	M6	M8	M6	M6	M6	M8	M8	M8
Order no.	5.320	5.321	5.322	5.323	5.327	5.330	5.331	5.332	5.350	5.352

### Quick clamps







Pa	M	/
M	1	6
1	-	

Model	KT1 ST quick clamp	KT1 INOX quick clamp	KT1 ALU quick clamp	KT2 ST quick clamp	KT2 ST quick clamp	KT2 ALU quick clamp	KT3 ST quick clamp	KT3 ST quick clamp	KT4 ST quick clamp		amp with c jaws
Dimensions mm	25	25	25	50	50	50	75	75	110	50	21
Thread	M6	M6	M6	M8	M6	M6	M8	M12	M12	M6	M6
Order no.	5.140	5.142	5.145	5.150	5.151	5.155	5.160	5.161	5.180	5.301	5.310

## Light guide holder



Model	Light guide holder	Light guide holder	Light guide holder		
Dimensions mm	Ø 9 - 12	Ø 11 - 16	Ø 10		
Thread	M6	M6	M6		
Order no.	5.450	5.451	5.452		

### Base components

Magnets













Model	Switch magnet S2	Switch magnet S3	Switch magnet M	Switch magnet SM	Switch magnet MM	Switch magnet DMM
Switchable	yes	yes	yes	yes	yes	yes
Dimensions mm	34 x 30 x 35	40 x 40 x 40	60 x 50 x 55	75 x 50 x 55	120 x 60 x 55	120 x 130 x 55
Holding strength approx. N	300	600	800	1000	1500	2 x 1500
Thread	M6	M6	M8	M8	M10 x 1.25	M10 x 1.25
Order no.	5.060	5.065	5.079	5.081	5.082	5.089









Model	Pot magnet TM	Pot magnet TMS	Anyform magnet AM	Anyform magnet AMO
Switchable	-		-	yes
Dimensions mm	Ø 40 x 30	Ø 30 x 25	77 x 48 x 55	91 x 52 x 55
Holding strength approx. N	300	150	600	600
Thread	M8	M6	M8	M8
Order no.	5.083	5.086	5.084	5.088

### Bases









Model	Steel base	Steel base	Steel base	Steel base	Vacuum base	Sliding granite base
Dimensions mm	Ø 150	Ø 150	Ø 100	Ø 100	Ø 88 x 27	150 x 120 x 50 x 50
Thread	M6	M8	M8	3 x M6	M8	M8
Order no.	5.031	5.032	5.040	5.041	5.090	5.091

## Clamping bases







Model	20 sz clamping base	30 sz clamping base	Clamping base	Clamping base	
Dimension mm	80 x 20 x 40	80 x 30 x 40	80 x 30 x 45	120 x 82 x 60	
Thread	2 x M6	2 x M8	M8	as requested	
Order no.	5.202	5.204	5.203	5.208	

## **Adapter**







Model	Adapter	Adapter	Adapter	Adapter	Adapter	Adapter	Adapter	Adapter	Adapter	Extension
Dimension mm	L 31	L 31	L 31	L17	L17	L17	L17	L17	L17	Ø 8 x 200
Outside thread	-	-	-	M6	M8	1/4"	1/4"	3/8"	3/8"	M6
Inside thread	M6 / 3/8" <sup>1</sup>	M8 / 3/8" <sup>1</sup>	M10 / 3/8"1	M8	M6	M6	M8	M6	M8	M6
Order no.	93.766	93.767	93.768	5.910	5.911	5.930	5.931	5.932	5.933	5.440

<sup>&</sup>lt;sup>1</sup> Conversion bushing outside 3/8" Ww, inside 1/4" Ww, order no. 93.587









Model	Reduction magnet / articulated arm		Reduction sleeve	For attaching the Fisso articulated arm to a measurement plate		For attaching the Fisso articulated arm to WITTE Alufix 25 or 40	
Dimension mm	Ø 20 x 20	Ø 32 x 20	-	Ø 20 x 40	Ø 20 x 37	-	-
Outside thread	-	-	Ø 8 mm	M12	M10	-	-
Inside thread	M8 / M10	M8 / M10 x 1.25	Ø 6 mm	M8	M8	M8	M8
Order no.	5.951	5.950	5.850	5.980	5.895	5.990	5.995

### **Abbreviations**

Abbreviation	Term	
AM, AMO	Anyform magnet	
F	Microfine adjustment	
f	Dial gauge holder	
G	Sliding granite base	
Р	Precision fine adjustment	
S, M, SM, MM, DMM	Switch magnet	
TM, TMS	Pot magnet	
V	Vacuum base	







#### Baitella AG



